



EMAND FOR PROFESSIONAL EYE CARE in the U.S. is expected to increase significantly in the coming years as the population ages. Not only are we collectively growing older, we're also working our tired eyes harder than ever before as more and more of our time—both at work and at play–is spent looking at screens. Meanwhile, serious eye ailments, like glaucoma, which can lead to blindness, are on the rise. With all that in mind, *Newsweek* partnered with the respected global data research firm Statista, to find the best eye doctors in the country.


We looked at the twenty most populous states in the U.S. and selected the 300 best ophthalmologists (M.D.s who specialize in treating the eye) and optometrists (licensed professionals who have earned a post-college doctor of optometry degree). We did not rank opticians, who are trained to design and fit eyeglasses and lenses but not to diagnose or treat diseases or injuries.

Our research started with a survey of 10,000 ophthalmologists, optometrists, clinic managers and other healthcare professionals who we asked to recommend the best eye doctors in the U.S. What we were looking for were the doctors who had earned the most respect from their peers in three categories: the quality of care they provide, the continuity of care and the quality of the technology they use in their practices. (See methodology below).

Taking care of your eyes is important and finding the right doctors can make a big difference. If you are looking for an eye doctor, we hope you'll find our ranking helpful.

→ Nancy Cooper, Global Editor-in-Chief

METHODOLOGY



AMERICA'S BEST OPHTHALMOLOGISTS AND Optometrists 2021 recognizes the 300 best eye doctors in the US in the following states:

→ Arizona	→ New Jersey
→ California	→ New York
→ Florida	→ North Carolina
→ Georgia	→ Ohio
→ Illinois	→ Pennsylvania
→ Indiana	→ Tennessee
→ Maryland	→ Texas
→ Massachusetts	→ Virginia
→ Michigan	→ Washington
→ Missouri	→ Wisconsin

Survey participants were asked to recommend eye doctors in their own state as well as throughout the U.S (In-State and Out-of-State recommendations).

The ranking distinguishes ophthal mologists and optometrists in separate lists to account for differences in services and treatments. Ophthalmologists are doctors who have completed a medical degree and a residency in ophthalmology. These doctors have received 8 years or more of medical training. Optometrists are licensed practitioners who have received a Doctor of Optometry degree. They must obtain a 4-year post undergraduate degree.

A score was calculated for every eye doctor that was part of the analysis. This total score is based on four sub scores: the In-State recommendations, Out-of-State recommendations, recommendations from the other specialty as well as a quality score.

In cooperation with Newsweek, Statista

Score for each Ophthalmologist/Optometrist

invited over 10,000 medical experts (ophthalmologists, optometrists, clinic managers and health care professionals) to complete an online survey. Additionally, experts from all over the U.S. could participate in the survey of America's Best Ophthalmologists and America's Best Optometrists on newsweek.com. All data was collected during a survey period from April to June 2021. It was mandatory for participants to verify their email addresses. Quality checks were performed to avoid self-recommendations. More than 4,000 national votes from medical experts in the field of ophthalmology and optometry were collected.

Calculation of Recommendations Score

For the In-State recommendations participants were asked to name up to 15 of the best eye doctors for each specialty in their state. They were asked to recommend eye doctors by considering the quality of care, continuity of care and quality of technical equipment. For the Out-of-State recommendations, participants were asked to name up to 15 eve doctors in the U.S. Optionally, participants could also recommend doctors from the other specialty (ophthalmologists for optometrists and vice versa). These recommendations were weighted lower than recommendations from the same specialization.

Entry of recommendations was aided by an autocomplete function, which showed eye doctors based on the letters entered. It was also possible to recommend eye doctors that were not proposed by the autocomplete list.

Recommendations received different weights depending on the order in which they were given, with the first recommendation being assigned the highest weight. For example, recommendations for the best optometrist or ophthalmologists in each state received a 36% higher weight than recommendations for the fifth best optometrist or ophthalmologists in a state. A score was assigned to each eye doctor based on the number of weighted recommendations. Recommendations constitute 85% of the overall score.

Calculation of Quality Score

Within the In-State recommendations participants were also asked to rank the quality dimensions which influence the quality of eye doctors. Participants were asked to differentiate between these variables:

- → Quality of care (e.g. treatments, consultation with a doctor)
- → Continuity of care (e.g. degree to which consistent and constant care is provided including preventive and follow-up care)
- → Quality of technical equipment (e.g. use of the most recent equipment)

The quality dimensions were shown to participants in a randomized order. Based on the reported importance of each quality dimension a quality score was assigned using the following weights: 50% Quality of care, 30% Continuity of care and 20% Quality of technical equipment.

For each recommended eye doctor, the participant rated the three quality variables on a scale from 1 ("Poor") to 7 ("Excellent"). A quality score was assigned to each eye doctor based on the weighted average of these ratings. The quality score contributes 15% towards the overall score.

Disclaimer

The rankings are comprised exclusively of eye doctors who were eligible based on the scope described here. A mention in the ranking is a positive recognition based on peer recommendations. The ranking was created through an elaborate process, however, the information in this ranking should be considered in conjunction with other available information about eye doctors or, if possible, accompanied by a visit to a facility. The quality of eye doctors not included in the rankings is not disputed.

**** AMERICA'S BEST]Phthalmolog**i**st 2021 Newsweek statista 🖍

Opthamologists

20

21

22

23

24

25

26

27

28

29

73.0%

73.0%

72.9%

72.7%

72.7%

72.6%

72.6%

Mesa, AZ

RANK	SCORE	NAME/LOCATION
1	92.0%	Eric D. Donnenfeld, MD Fairfield, CT; Garden City, NY
2	88.9%	David F. Chang, MD Los Altos, CA
3	88.7%	Uday Devgan, MD Los Angeles, CA
4	82.4%	Douglas Donald Koch, MD Houston, TX
5	77.0%	Terry Kim, MD Durham, NC; Morrisville, NC
6	75.9%	Francis Price, MD Indianapolis, IN
7	75.8%	Carol L. Shields, MD Philadelphia, PA
8	75.7%	Timothy You, MD Santa Ana, CA; Laguna Hills, CA; Newport Beach, CA; Fullerton, CA; San Juan Capistrano, CA
9	75.0%	Kevin M. Miller, MD Los Angeles, CA
10	74.6%	M. Bowes Hamill, MD Houston, TX
11	74.5%	Lawrence A. Yannuzzi, MD New York, NY
12	74.5%	Navin Tekwani, MD St. Louis, MO; St. Peters, MO
13	74.4%	Philip J. Ferrone, MD Elmhurst, NY; Flushing, NY; Great Neck, NY; Hauppauge, NY; Riverhead, NY; Rockville Centre, NY
14	74.4%	Jeffrey M. Liebmann, MD New York, NY
15	74.3%	Christopher J. Rapuano, MD Philadelphia, PA
16	73.3%	Jeffrey Heier, MD Boston, MA
17	73.1%	Nicole Fram, MD Los Angeles, CA
18	73.0%	Maayan E. Keshet, MD New York, NY
19	73.0%	Amy C. Schefler, MD Bellaire, TX; Katy, TX; Lufkin, TX; Houston, TX; The Woodlands, TX

DIT .

30	72.3%	Jeffrey Heime State College,
31	72.2%	David M. Faste Elmhurst, NY; NY; Great Nec Hauppauge, N NY; Rockville (
	-	
		÷.



RANK SCORE NAME/LOCATION

Warren E. Hill, MD

Nate Kleinfeldt, MD Dearborn, MI: Livonia, MI: Madison Heights, MI

Stanley Chang, MD New York, NY

72.8% A.K. Gulati, MD Kenmore, NY

72.8% Archana Seethala, MD Boston, MA; Medford, MA; Peabody, MA

> Alan B. Aker, MD Boca Raton, FL

Phoenix, AZ

Benjamin Bakall MD, PhD

72.6% Leon W. Herndon Jr., MD Morrisville, NC; Durham, NC; Raleigh, NC

> Esen Karamursel Akpek, MD Baltimore, MD

Richard Lindstrom, MD Minnetonka, MN

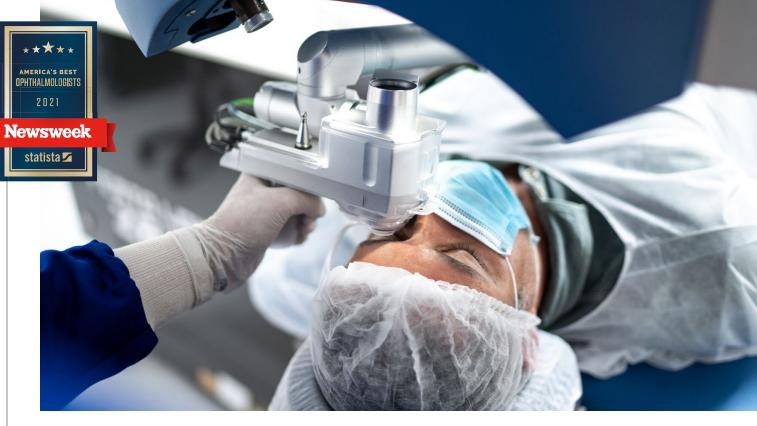
> er, MD PA; Tyrone, PA

enberg, MD Flushing, ck, NY; NY; Riverhead, e Centre, NY



RANK	SCORE	NAME/LOCATION
32	72.2%	Daniel Martin, MD Cleveland, OH
33	72.1%	Margaret K. Poulos, MD Orlando, FL; Kissimmee, FL
34	72.1%	Anthony John Aldave, MD Los Angeles, CA
35	72.1%	John A. Hovanesian, MD Orange, CA
36	72.0%	Ryan C. Young, MD Austin, TX; Dripping Springs, TX; Fredericksburg, TX; Round Rock, TX; Wimberley, TX; Temple, TX; Bastrop, TX; Waco, TX; Lakeway, TX
37	71.9%	Carl D. Regillo, MD, FACS Plymouth Meeting, PA; Philadelphia, PA; Newtown Square, PA; Huntingdon Valley, PA; Cherry Hill, NJ
38	71.9%	Brandon D. Ayres, MD Bala Cynwyd, PA; Marlton, NJ; Philadelphia, PA
39	71.8%	Richard F. Spaide, MD Manhattan, NY
40	71.8%	Robert W. Nash, MD Bellevue, WA
41	71.8%	Matthew Timothy Feng, MD Indianapolis, IN
42	71.7%	D. Brian Kim, MD Dalton, GA; Calhoun, GA; Oglethorpe, GA; Chatsworth, GA
43	71.5%	David A. Goldman, MD Palm Beach Gardens , FL
44	71.5%	Keith A. Skolnick, MD Plantation , FL; Fort Lauderdale, FL
45	71.5%	Kevin R. Baxter, DO Mishawaka, IN
46	71.5%	Angela Turalba, MD Dedham, MA; Boston, MA; Norwood, MA
47	71.5%	Harry W. Flynn, Jr., MD Miami, FL
48	71.5%	Inder Paul Singh, MD Racine, WI; Kenosha, WI
49	71.4%	William M. Schiff, MD New York, NY
50	71.4%	Max Parikh, MD San Diego, CA

RANK	SCORE	NAME/LOCATION
51	71.4%	Aaron V. Weber, MD Westerville, OH
52	71.4%	Neil S. Patel, MD Bronx, NY; Jamaica, NY; Jackson Heights, NY; Manhattan, NY; Brooklyn, NY
53	71.4%	Joseph P. Gira, MD St. Louis, MO
54	71.4%	Gary Fillmore, MD Spokane, WA
55	71.4%	Robert A. Goldberg, MD Los Angeles, CA
56	71.4%	Marguerite McDonald, MD, FACS Manhasset, NY; Oceanside, NY; Garden City, NY
57	71.3%	Edward J. Holland, MD Blue Ash, OH
58	71.3%	Richard Gans, MD Cleveland, OH
59	71.3%	Craig M. Greven, MD Winston-Salem, NC; Greensboro, NC
60	71.3%	Anne L. Coleman, MD, PhD Los Angeles, CA
61	71.3%	Andrew Lee, MD Houston, TX
62	71.2%	Todd D. Severin, MD Brentwood, CA; San Ramon, CA
63	71.2%	Narsing A. Rao, MD Los Angeles, CA
64	71.2%	Jody G. Abrams, MD Sarasota, FL; Venice, FL; Lakewood Ranch, FL
65	71.1%	Nicholas F. Hrisomalos, MD Carmel, IN; Greenwood , IN
66	71.0%	Jeffrey Wipfli, MD Tampa, FL; Tarpon Springs, FL; Spring Hill, FL; St. Petersburg, FL; The Villages, FL
67	70.9%	Jeffrey Martin, MD, FACS Smithtown, NY
68	70.9%	Mark Falls, MD Vienna, VA; Fairfax, VA
69	70.9%	Noha S. Ekdawi, MD Wheaton, IL; Naperville, IL; Plainfield, IL; Hinsdale, IL
70	70.9%	Robert H. Osher, MD Blue Ash, OH



RANK	SCORE	NAME/LOCATION	
71	70.8%	Drew Sommerville, MD Evansville, IN	
72	70.8%	Steven J. Gedde, MD Miami, FL	
73	70.7%	Rahul K. Reddy, MD, MHS Phoenix, AZ	
74	70.7%	Evan D. Schoenberg, MD Atlanta, GA; Duluth, GA; Woodstock, GA	
75	70.7%	Benjamin Y. Xu, MD, PhD Los Angeles, CA	
76	70.7%	Robert N. Weinreb, MD La Jolla, CA	
77	70.6%	Charles C. Wykoff, MD, PhD Bellaire, TX; Katy, TX; Livingston, TX; Lufkin, TX; Houston, TX; The Woodlands, TX	
78	70.6%	Jennifer I. Lim, MD Chicago, IL	
79	70.6%	K. Bailey Freund, MD New York, NY; Brooklyn, NY	
80	70.6%	James Loden, MD Goodletts- ville, TN; Gallatin, TN; Nash- ville, TN; Paris, TN; Smyrna, TN	
81	70.5%	Louis B. Cantor, MD Indianapolis, IN; Carmel, IN	
82	70.5%	Maz Kazahaya, MD, FACS Allentown, PA; Bethlehem, PA	
83	70.5%	Galen Grayson, MD Charlotte, NC	

RANK	SCORE	NAME/LOCATION
84	70.5%	Shamil S. Patel, MD Glendale, AZ
85	70.5%	Anup Kubal, MD Jupiter, FL
86	70.4%	Derek Kuhl, MD, PhD Bryan, TX; Huntsville, TX
87	70.4%	Jamie Alexander, MD Plano, TX; Dallas, TX; Fort Worth , TX
88	70.4%	Sweta Kavali, MD Des Peres, MO; St. Louis, MO
89	70.3%	J. Shepard Bryan, MD Phoenix, AZ
90	70.3%	Jack M. Dodick, MD New York, NY
91	70.3%	Dan S. Gombos, MD, FACS Houston, TX
92	70.3%	Neal V. Palejwala, MD Bullhead City, AZ; Goodyear, AZ; Kingman, AZ; Peoria, AZ Phoenix, AZ; Tuba City, AZ
93	70.3%	Stephanie Vanderveldt, MD Cumming, GA; Sandy Springs, GA
94	70.3%	Lena A. Dixit, MD Round Rock, TX; Taylor, TX
95	70.3%	Jay L. Schwartz, DO Glendale, AZ
96	70.2%	Laura Periman, MD

RANK	SCORE	NAME/LOCATION
97	70.2%	Carol L. Karp, MD Miami, FL
98	70.2%	Richard Cohn, MD Maitland, FL
99	70.2%	Steve Charles, MD, FACS, FICS, FASRS Germantown, TN; Oxford, MS; Memphis, TN
100	70.2%	John C. Baldinger, MD Fairfax, VA
101	70.2%	Mark Fromer, MD New York, NY; Bronx, NY; Forest Hills, NY; Bayside, NY
102	70.2%	V. Nicholas Batra, MD San Leandro, CA
103	70.2%	Neil R. Katz, MD, FAAO Harrison, NY; Yonkers, NY
104	70.2%	Joshua Ford, MD Memphis, TN
105	70.1%	Vikram David Durairaj, MD, FACS Austin, TX; Cedar Park, TX
106	70.1%	Charles Bouchard, MA, MD Orlando Park, IL; Burr Ridge, IL; Maywood, IL
107	70.1%	Paul T. Finger, MD, FACS New York, NY
108	70.0%	Rishi Singh, MD Cleveland, OH; Twinsburg, OH

RANK	SCORE	NAME/LOCATION
109	70.0%	Ralph E. Wesley, M Nashville, TN; Bowl Clarkville, TN; Frar Hendersonville, TN Murfreesboro, TN;
110	70.0%	Les Grosinger, MI Bloomfield Hills, M
111	70.0%	Vincent A. Deram Elmhurst, NY; Flus NY; Great Neck, N Hauppauge, NY; R NY; Rockville Cen
112	70.0%	William Dupps, M Cleveland, OH
113	70.0%	David Perlmutter, Albany, NY; Cliftor
114	70.0%	Andrew Lewicky, Chicago, IL
115	70.0%	Alan N. Carlson, M Durham, NC
116	69.9%	Karina Billiris Fin Tampa, FL; Temple
117	69.9%	Dean Eliott, MD Boston, MA
118	69.9%	Jay Arora, MD Scottsdale, AZ
119	69.9%	Ryan D. Walsh, M Milwaukee, WI
120	69.8%	Peter Kaiser, MD Cleveland, OH
121	69.8%	Anna Allen, MD, F Latham, NY; Albar
122	69.8%	Stephen P. Verb, MI Madison Heights, M
123	69.8%	Jeffrey Goshe, MD Cleveland, OH
124	69.8%	Craig See, MD Cleveland, OH; Independence, OI
125	69.8%	Bradford J. Shingl Boston, MA
126	69.7%	Megan M. Gelone Cedar Park, TX; Au
127	69.7%	John C. Hart, Jr., M Farmington Hills,
128	69.7%	Henry D. Perry, M Rockville Centre, I
129	69.7%	Albert S. Khouri, M Newark, NJ; Rosel

CREDIT TK



esley, MD N; Bowling Green, KY; 'N; Franklin, TN; ville, TN; ro, TN; Tullahoma, TN

ger, MD Hills, MI

Deramo, MD NY; Flushing, leck, NY; e, NY; Riverhead, le Centre, NY

pps, MD, PhD ЭН

nutter, MD Clifton Park, NY

wicky, MD

lson, MD

iris Findlay, MD Temple Terrace, FL

lsh, MD WI

, MD, PhD ; Albany, NY

erb, MD, MHSA, FACS eights, MI; Livonia, MI

he, MD OH

nce, OH

Shingleton MD

Geloneck, MD , TX; Austin, TX


rt, Jr., MD, FACS n Hills, MI

erry, MD

entre, NY

nouri, MD J; Roseland, NJ

RANK	SCORE	NAME/LOCATION
130	69.7%	Vikram Brar, MD Richmond, VA
131	69.7%	John R. Stechschulte, MD Columbus, OH
132	69.7%	Thomas A. Oetting, MS, MD Iowa City, IA
133	69.6%	Jay S. Duker, MD Boston, MA
134	69.6%	Seth D. Potash, MD, FAAO Harrison, NY; Yonkers, NY
135	69.6%	Pradeep Yammanuru Ramulu, MD, PhD Baltimore, MD
136	69.6%	Michael E. Snyder, MD Blue Ash, OH
137	69.6%	Lee M. Jampol, MD Chicago, IL
138	69.6%	Steve Gerber, MD South Bend, IN
139	69.6%	T. Michael Nork, MS, MD Madison, WI
140	69.6%	Jeffrey Ewing Lee, MD La Jolla, CA; San Diego, CA
141	69.6%	Philip J. Rosenfeld, MD, PhD Miami, FL; Palm Beach Gardens, FL
142	69.6%	W. Barry Lee, MD, FACS Cumberland, GA; Buckhead, GA; Piedmont, GA; Macon, GA
143	69.6%	Craig M. Fern, MD, PC Mt. Kisco, NY; White Plains, NY
144	69.6%	Sharon F. Freedman, MD Durham, NC
145	69.6%	Ricardo J. Ramirez, MD Orlando, FL; Kissimmee, FL
146	69.6%	Michael A. Kipp, MD Wheaton, IL; Naperville, IL; Hinsdale, IL; Plainfield, IL; St. Charles, IL
147	69.5%	Gregory Kosmorsky, DO Cleveland, OH; Strongsville, OH
148	69.5%	Anna Luisa Di Lorenzo, MD Troy, MI
149	69.5%	Anne Barmettler, MD Bronx, NY
150	69.5%	Michelle M. Kron - Gray, MD, PhD Wheaton, IL; St. Charles, IL



Optometrists

RANK	SCORE	NAME/LOCATION
1	92.6%	Arthur B. Epstein, OD Phoenix, AZ
2	92.0%	Viola Kanevsky, OD New York, NY
3	92.0%	Alan Glazier, OD Rockville, MD
4	91.4%	Joseph W. Sowka, OD, FAAO, Diplomate Englewood, FL; Venice, FL; North Port, FL
5	90.9%	Thomas P. Arnold, OD Sugar Land, TX
6	90.3%	Oliver K. Lou, OD Cedar Park, TX
7	89.7%	Anne Mika Moy, OD, FAAO Berkeley, CA
8	89.4%	Nyok Alan Lee, OD Houston, TX
9	89.1%	Shannon L. Steinhauser, OD Phoenix, AZ
10	89.1%	Marc R. Bloomenstein, OD, FAAO Scottsdale, AZ
11	89.1%	April L. Jasper OD, FAAO West Palm Beach, FL
12	89.0%	Aaron B. Mandel, OD Brooklyn, NY
13	88.8%	Kristine M. Eng, OD Orinda, CA
14	88.7%	Gregory D. Actipes, OD Chicago, IL
15	88.6%	Andrew Gurwood, OD, FAAO Philadelphia, PA
16	88.6%	Mark Perry, OD Orlando, FL
17	88.6%	Mina Sehizadeh, OD Boston, MA
18	88.6%	Barry A. Weissman, OD Los Angeles, CA; New York, NY
19	88.6%	Albert Fonticoba, OD Philadelphia , PA
20	88.5%	Richard Madonna, MA, OD New York, NY
21	88.5%	Paul C. Ajamian, OD Atlanta, GA; College Park, GA

RANK	SCORE	NAME/LOCATION	
22	88.4%	Jill C. Autry OD, R.Ph. Bellaire, TX	
23	88.3%	Josh Johnston, OD, FAAO Atlanta, GA	
24	88.3%	Kuniyoshi Kanai, OD, FAAO Berkeley, CA	
25	88.3%	Jamie Kuzniar, OD, FAAO, FSLS Bloomfield Twp, MI	
26	88.2%	Charles Clayton, OD Bellevue, WA	
27	88.2%	Thomas A. Myers, OD Spokane, WA	
28	88.1%	Ellen Butts, OD Pittsburgh, PA; Monroeville, PA; Wexford, PA; Sewickley, PA	
29	88.1%	Phillip B. Brunson, OD, FAAO Humble, TX	
30	88.1%	Keith A. Smithson, OD Reston, VA; Alexandria, VA	
31	88.1%	Ryan P. Ames, OD Oshkosh, WI	
32	88.1%	Alan B. Schlussel, OD New York, NY; West Orange, NJ; Caldwell, NJ	
33	88.0%	Andrew A. Anderson, OD Mishawaka, IN	
34	87.9%	Gregory J. Nixon, OD, FAAO Westerville, OH; Johnstown, OH; Lewis Center, OH	
35	87.9%	Paul M. Karpecki, OD, FAAO Lexington, KY; Louisville, KY; Middlesboro, KY; Mount Sterling, KY	
36	87.9%	Reagan M. Ratcliff, OD Friendswood, TX	
37	87.9%	Alan P. Levitt, OD North Miami Beach, FL	
38	87.8%	Stephen V. Menzel, OD Fenton, MO	
39	87.8%	John Arthur Mcgreal Jr., OD St. Louis, MO	
40	87.8%	David Coulson, OD Phoenix, AZ	
41	87.8%	Katarzyna Ciesek, OD	

Hamilton, NJ

RANK	SCORE	NAME/LOCATION
42	87.7%	Aaron M. Brewer, OD St. Louis, MO
43	87.7%	Kevin M. Donausky, OD Scottsdale, AZ; Glendale, AZ; Mesa, AZ
44	87.7%	Julie D. Ngo, OD, FAAO Sugarland, TX; Webster, TX; Bellaire, TX; Pasadena, TX; Houston, TX; Conroe, TX
45	87.6%	Dennis R. Miller, OD Warsaw, IN
46	87.6%	Philip E. Walling, OD Big Rapids, MI
47	87.6%	Michael J. Earley , PhD, OD Columbus, OH
48	87.5%	Shannan E. Brown, OD Mishawaka, IN
49	87.5%	Stephanie M. Baxter, OD Mishawaka, IN
50	87.5%	Emily DePew, OD Pittsburg, PA
51	87.5%	James M. Caldwell, OD, EdD Elkins Park, PA
52	87.5%	Adam R. Rosati, OD Bethlehem, PA

TA	TI	IS1	Γ A

publishes worldwide established rankings and company listings with high profile media partners. This research and analysis service is based on the success of statista.com. The leading data and business intelligence portal provides statistics, business relevant data, and various market and consumer studies/surveys.

RANK	SCORE	NAME/LOCATION	RANK	SCORE
53	87.5%	Sarah D. Appel, OD Elkins Park, PA	65	87.3%
54	87.5%	Marina Su, OD, FAAO Bronx, NY	66	87.2%
55	87.5%	Lisa M. Steward, OD Linton, IN	67	87.2%
56	87.4%	Joseph D. Hashim, OD Pittsfield , MA	68	87.2%
57	87.4%	William Goodrich, OD Pittsfield , MA	69	87.2%
58	87.4%	Gloria Chow, OD San Jose, CA	70	87.1%
59	87.4%	Anita Gulmiri, OD Boston, MA; Roslindale, MA	71	87.1%
60	87.4%	Anna Lange, OD, FAAO New York, NY	72	87.1%
61	87.4%	Alexander Choy, OD Vancouver, WA	73	87.1%
62	87.3%	Danica Marrelli , OD Houston, TX	74	87.1%
63	87.3%	Hannah Yecheskel, OD Rockville, MD	75	87.1%
64	87.3%	Elizabeth F. Ellison, OD Gainesville, GA	76	87.0%



CORE NAME/LOCATION

7.3% Kevin T. Corcoran, OD Montgomery, OH

7.2% Elliot M. Kirstein, OD Cincinnati, OH

Boston, MA

Tuscon, AZ

Weston, WI

7.2% Alexis Malkin, OD, FAAO

7.2% Daniel Epshtein, OD, FAAO New York, NY

7.2% Cheryl Schmitt, OD

7.1% Matthew Palmer, OD Tuscon, AZ; Casa Grande, AZ; Scottsdale, AZ; Yuma, AZ

7.1% Gloria B. Chiu, OD, FAAO, FSLS Los Angeles, CA

7.1% Mark T. Marciano, OD West Palm Beach, FL


> Adam C. Cherry, OD Greenacres, FL

7.1% James M. Kernodle, OD Asheboro, NC

7.1% Jerome Sherman, OD, FAAO New York, NY

7.0% Lawrence E. Addison, OD

RANK	SCORE	NAME/LOCATION
77	87.0%	Derek N. Cunningham, OD, FAAO Auston, TX
78	87.0%	Aaron M. Banta, OD Kennewick, WA
79	87.0%	Shauna Lushko, OD Pittsburg, PA
80	87.0%	C. Douglas Stine, OD Weston, WI
81	86.9%	Laurie Sorrenson, OD, FAAO Cedar Park, TX
82	86.9%	Alberto Camacho, OD Lubbock, TX
83	86.9%	Robert Kessen, OD Weston, WI
84	86.9%	Lauren Sanchez, OD Mishawaka, IN
85	86.9%	Parker S. Berg, OD Florissant, MO
86	86.9%	David Evans, OD Memphis, TN
87	86.9%	Rebecca Kammer, OD, PhD Irvine, CA
88	86.9%	Shane Presson, OD Knoxville, TN
89	86.9%	Aaron D. Thornton, OD Oakland, CA
90	86.9%	Randy W. Charrier, OD Houston, TX
91	86.9%	Ajay S. Patel, OD Duncanville, TX
92	86.8%	Michael Tortorici, OD Elmwood Park, NJ
93	86.8%	Julie Manry, OD Fort Wayne, IN
94	86.8%	Beverly Miller, OD Laguna Niguel, CA
95	86.8%	Thuy Tran, OD Bronx, NY; Jamaica, NY; Jackson Heights, NY; Manhattan, NY; Brooklyn, NY
96	86.8%	Craig Thomas, OD Dallas, TX
97	86.8%	Andrea P. Thau, OD, FAAO, FCOVD, FNAP New York, NY
98	86.8%	Yin C. Tea, OD, FAAO Ft. Lauderdale, FL



RANK	SCORE	NAME/LOCATION
99	86.7%	Meredith M. Whiteside, OD, FAAO Berkeley, CA
100	86.7%	Aaron Erdmanczyk, OD San Antonio, TX
101	86.7%	Mary Gouris, OD Chicago, IL
102	86.7%	Mark T. Dunbar, OD Miami, FL; Palm Beach, FL; Coral Gables, FL
103	86.7%	Julie Rodman, OD, MS, FAAO Fort Lauderdale, FL
104	86.7%	Justin Bazan, OD Brooklyn, NY
105	86.7%	R. Aaron Werner, OD El Cajon, CA
106	86.7%	Reed A. Hopping, OD Friendswood, TX; Houston, TX
107	86.6%	Susan Resnick, OD, FAAO New York, NY; Roslyn, NY
108	86.5%	Aleshia N. Luu, OD Raleigh, NC
109	86.5%	Benjamin Casella, OD Augusta, GA
110	86.5%	Monica Kalia, OD. Evansville, IN
111	86.4%	Lindsay Greiten, OD Tucson, AZ; Douglas, AZ
112	86.4%	Autumn Mantel, OD Redmond, WA

RANK SC	ORE	NAME/LOCATION
113 86	6.3%	Renee K. Lane, OD De Soto, MO
114 86	5.3%	Nicole D. Pogue, OD, FAAO Boston, MA
115 86	6.3%	Leonard J. Press, OD, FAAO, FCOVD Lakewood, NJ
116 86	6.3%	Ian Benjamin Gaddie, OD Carrollton, KY; LaGrange, KY; Louisville, KY
117 86	6.2%	Judith Schaffer, OD Ft. Lauderdale, FL
118 86	6.2%	Randall Go, OD San Francisco, CA
119 86	6.1%	Aaron Lee, OD Fort Worth, TX
120 86	6.0%	Sonia J. Rose, OD Fredericksburg, VA
121 85	5.9%	Sam M. Stumer, OD McLean, VA
122 85	5.9%	Marilyn Vricella, OD New York, NY
123 85	5.9%	Aaron W. Bronner, OD Chehalis, WA
124 85	5.9%	Negin Nikahd, OD Oxnard, CA
125 85	5.8%	Alex Reed, OD Ardmore, OK
126 85	5.8%	Dat Bui, OD Cupertino, CA

RANK	SCORE	NAME/LOCATION
127	85.8%	David Geffen, OD, FAAO San Diego, CA
128	85.8%	Gabriel G. Lazcano, MD Miami, FL
129	85.8%	JulieAnne M. Roper, OD Columbia , SC
130	85.7%	N. Ron Melton, OD Charlotte , NC
131	85.7%	Mindy C. Nguyen, OD, FAAO Huntley, IL
132	85.7%	Joanna Cotter, OD Miami, FL
133	85.7%	Andrew Rothberg, OD Tampa, FL
134	85.6%	Todd J. Agnew, OD Dallas, TX
135	85.7%	Aaron C. Lahman, OD Dover, OH
136	85.6%	Randall K. Thomas, OD, FAAO Concord, NC
137	85.6%	Angela Nguyen, OD Long Beach, CA; Sacremento, CA
138	85.6%	Lori Ann Vollmer, OD Venice, FL; Sarasota, FL
139	85.6%	Leonard Messner, OD, FAAO Chicago, IL
140	85.6%	Aaron Wiens, OD Fresno, CA; Madera, CA
141	85.6%	Karla Zadnik, OD Columbus, OH
142	85.6%	Marie I. Bodack, OD, FAAO Memphis, TN
143	85.6%	Aaron Evans OD Boca Raton, FL
144	85.6%	Aaron Thompson, OD Chattanooga, TN
145	85.6%	Amanda L. Havens, OD Los Angeles, CA
146	85.5%	Kevin Biermann, OD Washington, MO
147	85.5%	Kelly Malloy, OD, FAAO, Dipl. Philadelphia, PA
148	85.5%	Aaron Neufeld, OD Los Altos, CA
149	85.5%	Long D. Tran, OD Jacksonville, FL
150	85.5%	Joel Ackerman, OD Phoenix, AZ

CREDIT TK